

Share your videos with friends, family, and the world: Youtube

 Offers users the ability to upload Videos and share it publicly or privately.

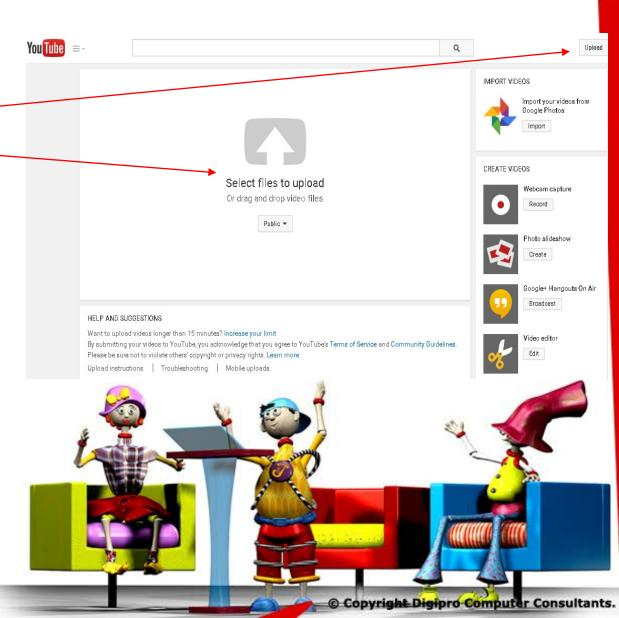
www.youtube.com/

You need an account for log in.

Upload a Video - 1

- FUNecole[®]
- COPYRISHT (C) Funacola Rapaurch Instituta. All Rights Raparya

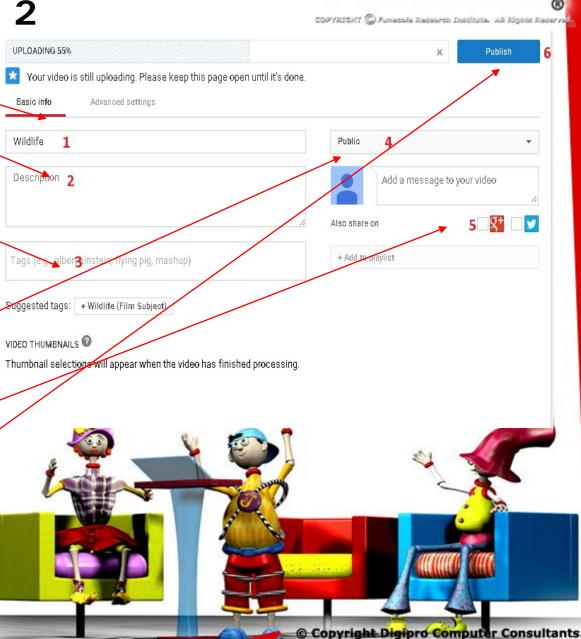
- 1. Click Upload Button
- Click "Select Files toupload" Or Drag and Drop the file.
- 3. Select the Video you want to upload from your computer



Upload a Video - 2

FUNecole[®]

- 1. Insert a title
- Insert the Description of the vide
- 3. Put tags for the video
- 4. Select if you want your video to be private or public
- Select if you want to share your video (Twitter, Google+)
- 6. Click Publish

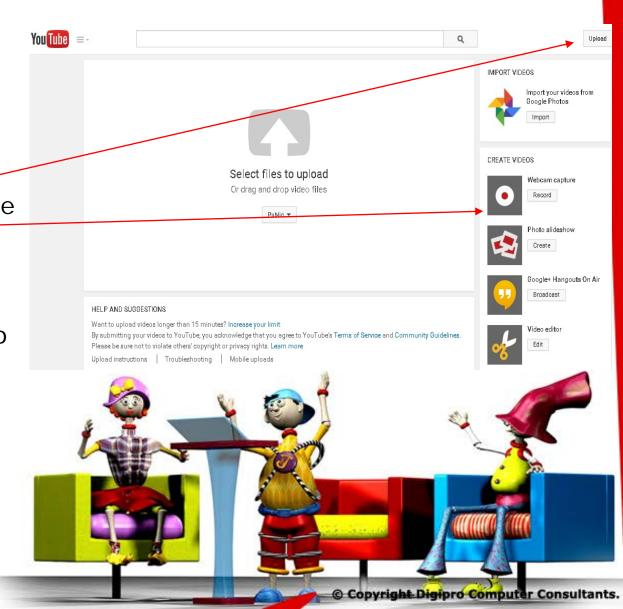


Create a Video

FUNecole[®]

COPYRIGHT 🖒 Funesule Received Institute. All Rights Receive

- 1. Click Upload Button
- Select the type of the video you want to create
- Upload Videos, audio or Images to create the video
- 4. Click Create Video





Thank You!!

