



## "TodaysMeet"


Chat Platform for

Classroom

(Teachers and

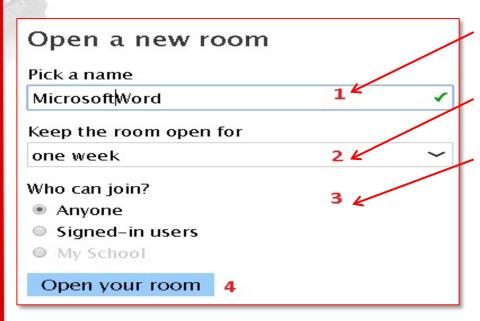
Students.)

https://todaysmeet.com/





## Create a digital classroom



- 1. Write a name for your classroom.
- 2. Select for how long you want your room open.
- 3. Select who can join that classroom
- 4. Click "Open your room"

Click **Done** and your Classroom is ready.



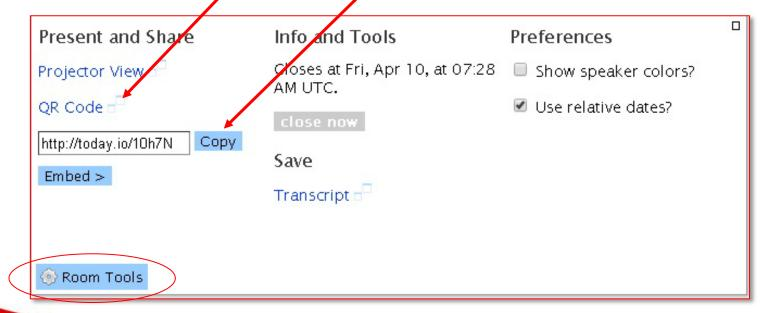






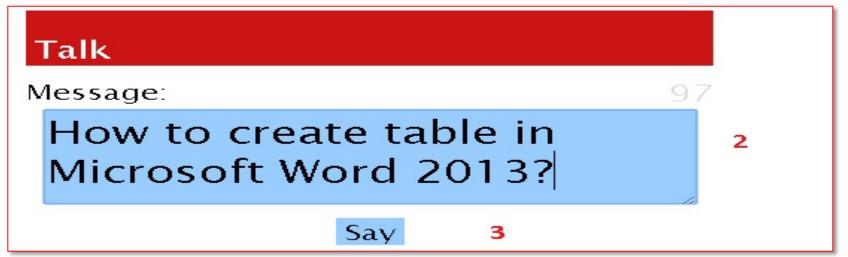
## Share your classroom

- 1. Click ® Room Tools
- 2. Select the way you want to send the link of your room to your students. Select between **QR code** or **Copy** the link and send it (e.x. via email)





### Asking questions in digital classroom





- 1. When students are going to join the room, they have to write their nickname also.
- 2. Then they have to write their message (No. 2)
- 3. Click "Say" (No. 3).





#### Communication between teacher and students

#### Listen

## 1) Click Insert 2)Click Table 3) Click Insert Table

less than a minute ago by Maria

How to create table in Microsoft Word 2013?

less than a minute ago by Sotiris

#### Hello!

about a minute ago by Maria

The teacher answers in real-time.





### **TodaysMeet Basic Tutorial**

https://www.youtube.com/watch?v=AW4TgOLiF0k (4:11)







# Thank You!!

